

SPECIFICATION

Part No. : **A.40.A.301111**

Product Name : GPS-GLONASS-GALILEO Hercules Heavy Duty

Screw Mount

Feature : Height 28.5mm Diameter 47.8mm

Heavy duty screw mount

IP67 & IP69K Waterproof Rating

GPS/GLONASS/GALILEO - 3M RG174 SMA(M)

Customizable

ROHS Compliant





1. Introduction

The A.40 Hercules hiah performance is а thread mount GPS-GLONASS-GALILEO antenna designed for external use on vehicles and outdoor assets. Designed for heavy duty work with one piece C&C machined nickel plated steel base and threads, there are also convenient side slots for running cables laterally. Durable UV resistant PC housing is resistant to vandalism and direct attack. At only 29mm high it complies with the latest EU directives for height restrictions, whilst also enabling covert operation with a diameter of only 49mm. The antenna is completely waterproof with an IP67 rating, plus an additional IP69K rating for waterproof resistance against high pressure water jets used in cleaning.

Cable lengths, types and connectors are fully customizable.



2. Specification

ELECTRICAL	
Frequency(MHz)	1574~1606MHz
Impedance(Ohm)	50Ω
GPS/GALILEO Patch Gain@ Zenith GLONASS Patch Gain@ Zenith	-1.4dB Passive Gain @ Zenith -1.3dBi Gain @ Zenith
VSWR	2.0 max
Axial ratio	3.0dB max
Polarization	RHCP
Out Band Rejection	fo = 1575.42 MHz fo \pm 30 MHz 5dB Min. fo \pm 50 MHz 20dB Min. fo \pm 100 MHz 25dB Min.
Input Voltage(V)	Typ. 2.5~5.5V
Total Gain @ Zenith	27dB typical at 3.0V
Current consumption(mA)	10mA typical at 3.0V
Noise figure	1.3dB typical
MECHANICAL	
Dimensions	Ф49mm , Height 28.5mm
Cable type	RG174
Cable length	3000±30mm
Casing	UV Resistant PC
Connector	SMA Male
Recommended Mounting Torque	24.5N·m
Maximum Mounting Torque	29.4N·m
ENVIRONMENTAL	
Temperature Range	-40°C to 85°C
Waterproof	IP67 and IP69K
Thermal Shock	100 cycles -40°C to +85°C
	1m drop on concrete 6 axes
Shock (drop test)	Till drop oil concrete o axes



3. Antenna Characteristics

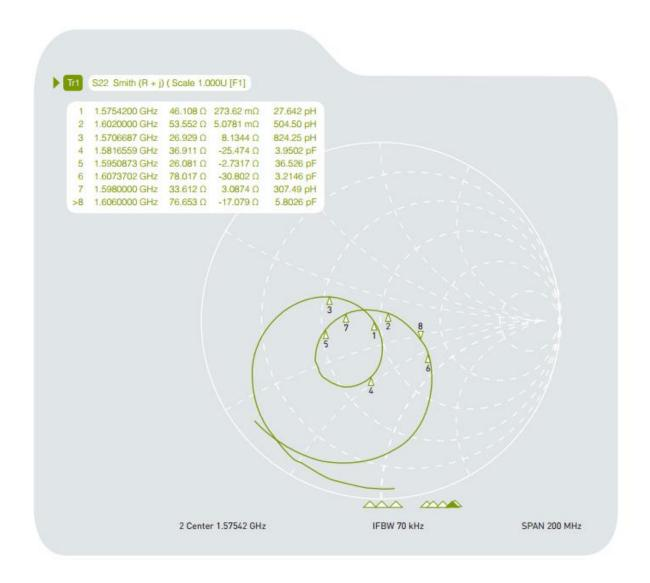
3.1. Return Loss



A.40.A.301111



3.2. Smith Chart – Impedance





4. Antenna Radiation Pattern

H-Plane E-Plane

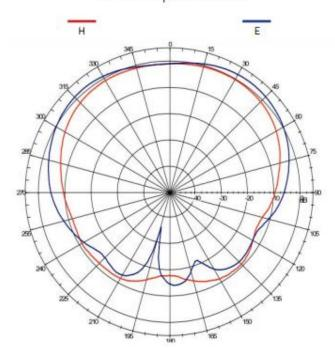






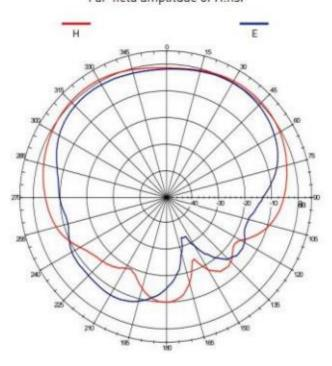
4.1. 1575.42MHz

Far-field amplitude of H.nsi



4.2. 1598MHz

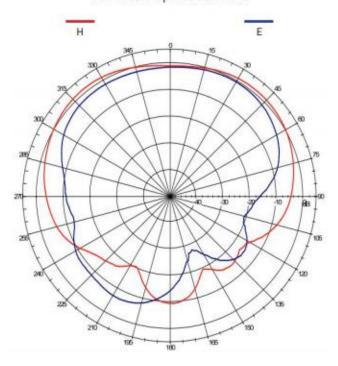
Far-field amplitude of H.nsi





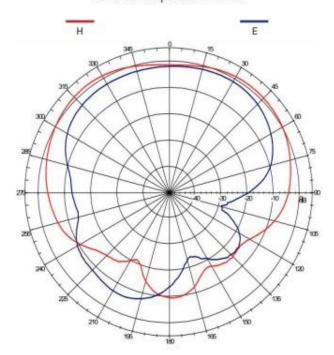
4.3. 1602MHz

Far-field amplitude of H.nsi



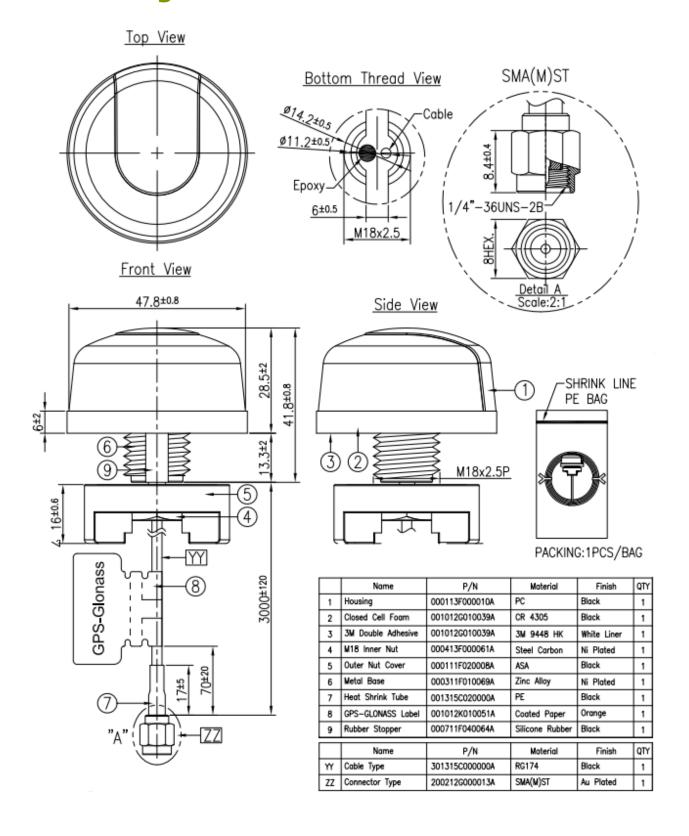
4.4. 1606MHz

Far-field amplitude of H.nsi



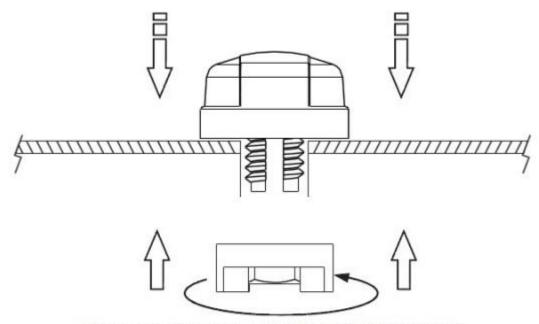


5. Drawing





6. Installation

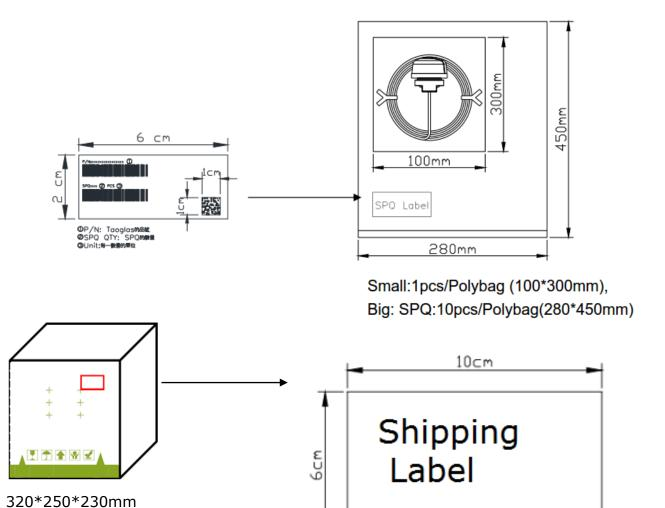


Recommended torque for Mounting is 24.5N·m Maximum torque for mounting is 29.4N·m





7. Packaging



Taoglas makes no warranties based on the accuracy or completeness of the contents of this document and reserves the right to make changes to specifications and product descriptions at any time without notice. Taoglas reserves all rights to this document and the information contained herein.

Reproduction, use or disclosure to third parties without express permission is strictly prohibited.

Copyright © Taoglas Ltd.

60 pcs/Carton-Outside