


2.5V/3.3V CMOS XO

NX321



Product Features

- Very low phase jitter < 1ps RMS max.
- Wide frequency range $5 \sim 250 \text{MHz}$
- Thicker crystal for improved reliability
- Low supply current 60mA max.
- Industrial Temperature Range
- Pb-free & RoHS compliant
- Fast lead time

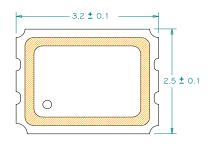
Product Description

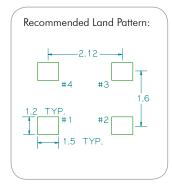
The NX321 XO series is a high performance CMOS crystal oscillator family with very low jitter performance. It supports various options including wider frequency range, 2.5V/3.3V voltage, and various stabilities. It is designed to meet the clock source specifications for communication systems, and other high performance equipment.


Applications

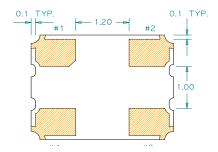
- Networking systems
- Servers and storage systems
- Profession video equipments
- Test and measurement
- FPGA/ASIC clock generation

Package: (Scale: none; dimensions are in mm)







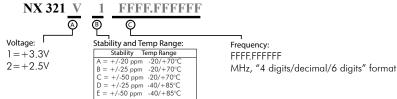


Pin Functions:

Pin	Function
1	OE
2	Ground
3	Output
4	V_{DD}

*Extended high frequency power decoupling is recommended (see test circuit for minimum recommendation). To ensure optimal performance, do not route RF traces beneath the package.

Part Ordering Information:



NX321

SaRonix-eCera[™] is a Pericom® Semiconductor company • US: +1-408-232-9100 TW: +886-3-4518888





Ultra Low Jitter PLL Crystal Oscillator 3.2 x 2.5mm

Electrical Performance

Parameter		Min.	Тур.	Max.	Units	Notes	
Output Frequency		5		250	MHz		
Supply Voltage		3.135	3.3	3.465	V	G	
		2.375	2.5	2.625	_ v	See ordering options	
Supply Current, Output Enabled				60	mA		
Supply Current, Output Disabled only				40	mA		
Frequency Stability	Frequency Stability			±50	ppm	See ordering options	
Operating Temperatu	Operating Temperature Range			+85	°C	See ordering options	
Output Logic 0, VOL	Output Logic 0, V _{OL}			0.4	V		
Output Logic 1, VOH	Output Logic 1, V _{OH}				V		
Output Load				15	pF		
Duty Cycle		45		55	%	Measured 50% V _{DD}	
Rise and Fall Time	Rise and Fall Time			3	ns	Measured 20/80% of waveform	
Jitter, Accumulated,	Jitter, Accumulated, RMS (1-σ)			6	ps	20.000 adjacent periods	
Jitter, Phase, RMS	< 40MHz		0.4	1	ps	12kHz to 5 MHz frequency band	
	40 to 250MHz		0.4	1	ps	12kHz to 20 MHz frequency band	
	125MHz, 156.25MHz		0.4	0.6	ps	12kHz to 20 MHz frequency band	
Jitter, pk-pk				40	ps	100,000 random periods	

Notes:

- 1. Stability includes all combinations of operating temperature, load changes, rated input (supply) voltage changes, initial calibration tolerance (25°C), aging (1 year at 25°C average effective ambient temperature), shock and vibration.
- 2. Phase jitter typical value is depending on output frequencies.
- 3. For specifications other than those listed, please contact sales.

Output Enable / Disable Function

Parameter	Min.	Тур.	Max.	Units	Notes
Input Voltage (pin 1), Output Enable	0.7 V _{DD}			V	or open
Input Voltage (pin 1), Output Disable (low power standby)			0.3 V _{DD}	V	Output is Hi-Z
Output Disable Delay			100	ns	
Output Enable Delay			100	ns	
Start up Time			10	ms	

Absolute Maximum Ratings

Parameter	Min.	Тур.	Max.	Units	Notes
Storage Temperature	-55		+125	°C	

For the latest product information visit: http://www.pericom.com/products/crystals-and-crystal-oscillators/hiflex-xo/?part=NX321

For test circuit go to: http://www.pericom.com/pdf/sre/tc_cmos2.pdf

For soldering reflow profile and reliability test ratings go to: http://www.pericom.com/pdf/sre/reflow.pdf

For tape and reel information go to: http://www.pericom.com/pdf/sre/tr 3225 xo.pdf

SaRonix-eCera™ is a Pericom® Semiconductor company • US: +1-408-232-9100 TW: +886-3-4518888 • www.pericom.com



Rev C

NX321